Pinewoods 2025 Session 2

Monday (MC Samuel Bemis)

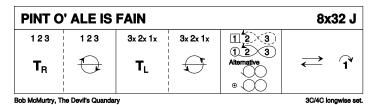
PINT O' ALE IS FAIN

J32 · 3/4L

Bob McMurtry: The Devil's Quandary Book 1 · Crib: E-cribs (gender-free) · Diagram: Keith Rose's Diagrams

- 1- All turn P RH; chase clw ½ way (3x,2x,1x)
- 9- All turn P LH; chase cclw ½ way (1,2,3)
- 17- Lsh Reels 3 on the sides,
- 25- 1c lead down the middle{3} and back | cast off (2c up) (2.1.3)

For beginner dancers, replace [17–24] by "1c dance Lsh Fig8 on own side"

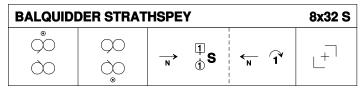


BALQUIDDER STRATHSPEY

S32 · 3/4L

David Rutherford: RSCDS XXIV 2 · Crib: E-cribs (gender-free) · Diagram: Keith Rose's Diagrams

- 1- 1c+2c+3c mirror Reels3 on the sides, 1c crossing down to begin
- **9–** Repeat, 1c crossing back to own sides
- 17- 1c dance NHJ between 2c, face each other and set; dance to top and cast off to face 1cnr (2c up)
- **25** Turn CPCP (2,1,3)



Rutherford, 1775, RSCDS Book 24.2

3C/4C longwise set.

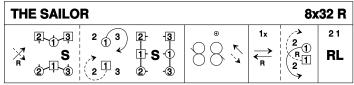
THE SAILOR

R32 · 3/4L

RSCDS XXIV 4 · Crib: E-cribs (gender-free) · Diagram: Keith Rose's Diagrams

- 1- 1c cross down RH (2c up) to 2plx and BiL with cnrs; 1c cast R into lines across | all set
- **9–** All Reels3 across,Rsh to 1cnr, finishing (2,1x,3)
- 17- 1c lead down | lead to the top; cross and cast to (2,1,3)
- 25- 2c+1c R&L.

Note: [3-4] is NOT in DTr position.



RSCDS Book 24.4


3C/4C longwise set.

WISP OF THISTLE S32 · 3/4L

Pat Kent: RSCDS XXXVII 4 · Crib: E-cribs (gender-free) · Diagram: Keith Rose's Diagrams

- 1- 1c+3c Petronella to midline | set to P; 1c+3c ½Reel4
- 9- 3c+1c Petronella to own side, 3c+2c+1c set; all turn P RH into
- **17-** 3c+2c+1c Allemande (1,2,3)
- 25- 1c cross RH, cast off one (2c up); ½ Fig8 round 2c (2,1,3)

After their second turn, 1c casts to 4pl on [32] as 4c steps up



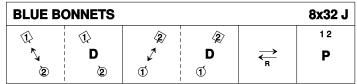
Pat Kent, RSCDS Book 37.4 & Spark O' Water

3C/4C longwise set.

BLUE BONNETS J32 · 2/4L

RSCDS III 5 · Crib: E-cribs (gender-free) · Diagram: Keith Rose's Diagrams

- 1- 1Rb+2Lk A&R; dance BtoB
- 9- 1Lk+2Rb repeat
- 17- 1c lead down the middle and up
- 25- 1c+2c Poussette



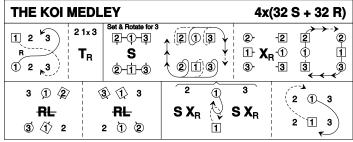
Allan, c.1900, RSCDS Book 3.5

THE KOI MEDLEY M64 · 3/4L

Jim Stott: In the Sunlight of Nikko and Kamakura · Crib: E-cribs (gender-free) · Diagram: Keith Rose's Diagrams

- 1- 1c cross down RH below 3c & cast up to 2plx (2c up); all turn RH (2,1x,3)
- **9-** 2c+1c+3c Set&Rotate for 3C (3,1x,2)
- 17- ½ diagonal R&L twice, 1Rb down, 1Lk up (2,1x,3)
- 25- 1c dance RSh round P while(4) 2c & 3c set | cross RH; 1c ½ Fig8 to L, RSh round 4cnr (2,1,3)

Repeat from 2nd place in reel time



James Stott, In the Sunlight of Nikko and Kamakura

3C/4C longwise set.

THE HOLLIN BUSS

J32 · 2/4L

RSCDS XXIV 8 · Crib: E-cribs (gender-free) · Diagram: Keith Rose's Diagrams

- 1- 1c+2c A&R; Turn RH ½ into | ½ RHA (2,1)
- 9- 2c+1c A&R; Turn LH ½ into | ½ LHA (1,2)
- 17- 1c (BHJ) slip down the middle and up
- 25- 1c set | cast off (2c up); 2c+1c turn RH

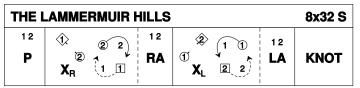
THE	HOLLIN B	USS		83	8x32 J	
12	12	21	21		21	
1	T _{R¹₂ RA}	1	T _{L¹₂ LA}	S T	T _R	
RSCDS Bo	ok 24.8		İ	2C/4C I	ongwise set	

THE LAMMERMUIR HILLS

S32 · 2/4L

 $Roy\ Goldring:\ Wells\ House\ and\ Other\ Strathspeys\cdot Crib:\ E-cribs\ (gender-free)\cdot Diagram:\ Keith\ Rose's\ Diagrams$

- 1- 1c+2c Poussette
- 9- 1Rb+2Lk change places RH, cast clw round P to own places; 1c+2c RHA
- 17- 1Lk+2Rb change places LH, cast cclw round P to own places; 1c+2c LHA
- 25- 1c+2c Knot



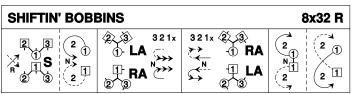
Roy Goldring, Wells House, Auld Friends Meet

2C/4C longwise set.

SHIFTIN' BOBBINS R32 · 3/4L

Roy Clowes: Thirty Popular Dances, Volume Two · Crib: E-cribs (gender-free) · Diagram: Keith Rose's Diagrams

- 1- 1c cross down RH (2c up) to 2plx in DTr position with corners | set as DTr; cast up, meet and dance down to 2pl in middle
- 9- 2Lk+1Rb+3Lk RHA, while{4} 2Rb+1Lk+3Rb LHA; 1c followed by 2c+3c dance down the middle
- 17- 3c+2c+1c dance up the middle, 3c casting to 3pl, flowing into; 1Rb+2Lk+3Lk LHA, while{4}
 1Lk+2Rb+3Rb RHA
- 25- 1c dance to top, cast off one; ½ Fig8 up round 2c.



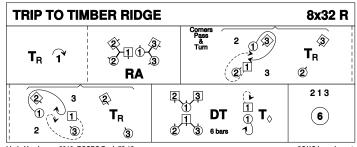
Roy Clowes, Ormskirk Book 6, RSCDS Thirty Popular Dances Vol 2

3C/4C longwise set.

TRIP TO TIMBER RIDGE R32 · 3/4L

 $\textit{Linda Henderson: RSCDS LII 12} \cdot \textit{Crib: E-cribs (gender-free)} \cdot \textit{Diagram: Keith Rose's Diagrams}$

- 1- 1c turn RH | cast (2c up); 1Rb+2c & 1Lk+3c RHA, 1c facing 1cnrs at end
- 9- Corners Pass and Turn, on [16] 1c pull Rsh back to finish BtoB in centre facing opposite side
- **17-** DTr, on [23–24] 1c Petronella turn to 2pl (2,1,3)
- 25- Circle6 and back



Linda Henderson, 2010, RSCDS Book 52.12

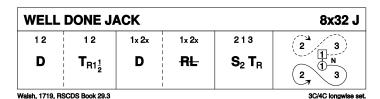
Tuesday (MC Susie Petrov)

WELL DONE JACK

J32 · 3/4L

Nathaniel Kynaston: RSCDS XXIX 3 · Crib: E-cribs (gender-free) · Diagram: Keith Rose's Diagrams

- 1- 1c+2c dance BtoB; turn RH 1½
- 9- 1c+2c dance BtoB; ½ R&L
- 17- 2c+1c+3c set twice; turn P RH
- 25- 1c dance down between 3c, cast up; up between 2c, cast off to 2pl



RAKES OF GLASGOW S32 · 3/4L

John Preston (18C): RSCDS XI 11 · Crib: E-cribs (gender-free) · Diagram: Keith Rose's Diagrams

- 1- 1c+2c R&L
- 9- 1c lead down the middle and up
- 17- 1c+2c Allemande
- 25- 2c+1c+3c circle6 and back

RAKES OF O	GLASGOW		8x32 S
1 2		12	213
RL	 R	A	6

Preston, 1806, RSCDS Book 11.11

3C/4C longwise set.

THE PRINCESS ROYAL

R28 · 3/4L

RSCDS II 7 · Crib: E-cribs (gender-free) · Diagram: Keith Rose's Diagrams

- 1- 1c Half Petronella (2c up on [5–6]) (2,1x,3)
- 9- 2c+1c+3c Circle6 and back, retain hands on sides (2,1x,3)
- 17- 2c+1c+3c A&R ; 1c turn RH ½ (2,1,3) | All clap 3+3 times
- 25-28 1Lk+2Lk+3Lk & 1Rb+2Rb+3Rb Circle3 L (2,1,3)

THE PR	INCESS	ROYAL				8x28 R
T _◇ S	T _◊ S	2 1x 3	21x3	1x X R	### ALL * * * * * * * * * * *	② ③ 3 ② 3 4 bars

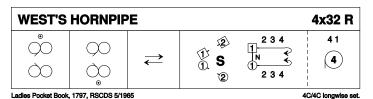
Lowe, c.1850, RSCDS Book 2.7

3C/4C longwise set.

WEST'S HORNPIPE R32 · 4/4L

Five Traditional Scottish Country Dances for $1965 \cdot Crib$: E-cribs (gender-free) \cdot Diagram: Keith Rose's Diagrams

- 1- 1c+2c+3c mirror Reels3 on opposite sides (1c cross down, 2c out and up)
- 9- Repeat, 1c now to own sides
- 17- 1c lead down; and up to top to face 2c from the middle diagonally
- 25- 1c set to 2c | dance to the bottom (2c+3c+4c up) and turn inwards into; 4c+1c Circle4 L (2,3,4,1)

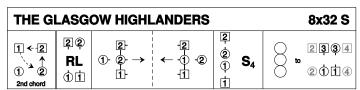


THE GLASGOW HIGHLANDERS S32 · 2/4L

RSCDS II $3 \cdot \text{Crib: E-cribs (gender-free)} \cdot \text{Diagram: Keith Rose's Diagrams}$

2 chords. On 2nd chord 1Rb crosses down to R of P, 2Rb moves 1 place up and 2Lk crosses to her place, so 1c faces 2c across.

- 1- 1c+2c R&L, finish with 2Lk between 2Rb & 1Rb facing down and NHJ, 1Lk behind him
- 9- 1Rb+2Lk+2Rb dance down the middle, 1Lk following; all turn (Rb inwards, Lk R about) 1Lk NHJ with the robins, and 2Lk following, dance up to finish in line across, the Rb on the sidelines facing P in the middle (1c on Lk side)



Walter F Gillies, c.1885, RSCDS Book 2.3

2C/4C longwise set.

- 17- 1c+2c set to P: Glasgow Highlanders step (Lk may do some other Highland step)
- 25- Reels4 (6) across the dance | 1c lead down the Lk side and 2c up the Rb side to face next couple. On reaching the top, 2c waits inactive on own side; on reaching the bottom 1c waits inactive on own side.

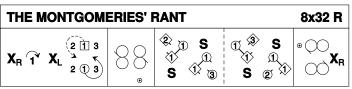
Notes: The RSCDS prescribes a 4c set, but the tradition is a longwise set 'for as many as will'.

THE MONTGOMERIES' RANT

R32 · 3/4L

Castle Menzies (18C): RSCDS X 1 · Crib: E-cribs (gender-free) · Diagram: Keith Rose's Diagrams

- 1- 1c cross RH | cast off (2c up); cross LH | cast L (Rb up, Lk down)
- 9- 2c+1Rb &1Lk+3c Rsh Reels3 across
- 17- 1c NHJ set to 2Rb (swivel ½ inwards), set to 3Lk (veer L together), set to 3Rb (swivel ½ inwards), set to 2Lk (and face own 2cnr)
- 25- Reels3{6} on the sides, Rsh to 2cnr | 1c cross RH to 2pl



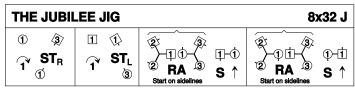
Castle Menzies, 1749, RSCDS Book 10.1

3C/4C longwise set.

THE JUBILEE JIG J32 · 3/4L

RSCDS: The Leaflet Dances with Music · Crib: E-cribs (gender-free) · Diagram: Keith Rose's Diagrams

- 1- 1Lk casts off one (2Lk up) | 1Lk+3Rb set (not advancing); turn RH to own side
- 9- 1Rb casts off one (2Rb up) | 1Rb+3Lk set; turn LH (to 2,1,3)
- 17- 2c+1Rb & 1Lk+3c RHA, 1c finish in centre LHJ, facing opposite sides; 1c set | dance out to opposite side (2,1x,3)
- 25- 1Lk+2c & 1Rb+3c RHA, 1c finish in centre LHJ facing own sides; 1c set | dance out (2,1,3).



1973, RSCDS Leaflet 19

3C/4C longwise set.

THE BON VIVEUR M64 · 4S

lan Brockbank: RSCDS LII 11 · Crib: E-cribs (gender-free) · Diagram: Keith Rose's Diagrams

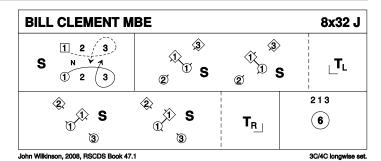
- 1- Circle8 and back
- 9- 1c+3c Larks's Chain
- **17–28** 12 bars of Schiehallion reel (4,1,2,3)
- **29–32** All Birl or Turn P RH (4,1,2,3)

THE BO	N VIVEUR		2x32 S + 2x32 R
	2 2	Schiehallion Reel	① ① ALL
8			4 2 T _R
	4 4	12 bars	33 Birl
lan Brockbank, 201	5, RSCDS Book 52.11		4C/4C square se

BILL CLEMENT MBE J32 · 3/4L

John Wilkinson: RSCDS XLVII 1 · Crib: E-cribs (gender-free) · Diagram: Keith Rose's Diagrams

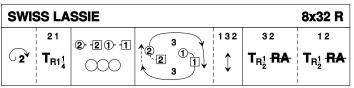
- 1- 1c set | dance between 3c (2c up) and cast up to finish side by side LHJ facing 1cnr
- 9- Set to 1cnr and turn inwards and join RH | set to 3cnr; turn 3cnr LH to face 2cnr RHJ
- 17- Set to 2cnr and turn inwards and join LH | set to 4cnr; turn 4cnr RH to (2,1,3)
- 25- Circle6 and back



SWISS LASSIE R32 · 3/4L

Rosi Betsche: RSCDS XXXIX 1 · Crib: E-cribs (gender-free) · Diagram: Keith Rose's Diagrams

- 1- 1c cast off 2 (dance in to begin) (2c+3c up); 2c+1c 11/4 turn RH to midline, facing P
- 9- 2c+1c Reel4 on midline, 2Lk and 1Rb end facing opposite side, with P behind
- 17- 2c & 1c chase clw round 3c to (1,3,2); All A&R
- 25- 3c+2c turn RH ½, leading into ½ RHA, to sidelines; 1c+2c repeat (2,1,3)



Rosi Betsche, RSCDS Book 39.1

THE BRAES OF BREADALBANE

S32 · 3/4L

Thomas Skillern: RSCDS XXI 7 · Crib: E-cribs (gender-free) · Diagram: Keith Rose's Diagrams

- 1- 1c Turn RH, cast off (2c up); turn LH, 1Lk/1Rb cast L (down/up) to between 3c/2c
- 9- Set twice in lines of 3 across; 1c cast back and Turn RH to (2.1.3)
- 17- All set twice in sidelines ; turn partners BH
- 25- 2c+1c R&L

THE BRAES OF BREADALBANE		8x32 S
	2 3 2 3 T _R	213 21 S ₂ T _B RL

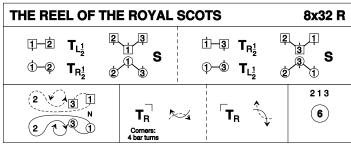
Skillern, 1795, RSCDS Book 21.7

3C/4C longwise set.

THE REEL OF THE ROYAL SCOTS R32 · 3/4L

Roy Goldring: The Leaflet Dances with Music · Crib: E-cribs (gender-free) · Diagram: Keith Rose's Diagrams

- 1- 1Rb+2Rb (1Lk+2Lk) turn LH (RH) ½, finishing 1c BtoB in 2pl | All set as in DTr; 1Rb+3Rb (1Lk+3Lk) turn RH (LH) ½ | 2c+3c+1c set as in DTr
- 9- 1c followed by 3c dance up between 2c, cast off; dance NHJ down through 3pl, cast up to 2pl, 3c looping into 3pl (2,1,3)
- 17- 1c turn 1cnrs RH, pass RSh (cnrs dance for {4}); turn 2cnrs RH (same), and cross RSh to (2,1,3)
- **25** All circle6 and back (2,1,3)



Roy Goldring, 1983, RSCDS Leaflet 7

3C/4C longwise set.

Wednesday (MC Michael Wood)

LAMB SKINNET J32 · 3/4L

Thompson (18C): RSCDS XIV 12 · Crib: E-cribs (gender-free) · Diagram: Keith Rose's Diagrams

- 1- 1c set, cast off one place (2c up), ½ Fig8 up round 2c (2.1x.3)
- **9–** Repeat with 3c (2,3,1)
- 17- 1c lead to top: in{1}, up{2}, out{1} (2c+3c down on [19-20]); set to P | cast off (2c up)
- **25-** 2c+1c R&L (2,1,3)

LAMB SKINNE	Г		8x32 J
2 1	(3 4)		21
S 1 (2,10)	S 1' (3,11)	~ ² S 1	RL

Thompson, 1755, RSCDS Book 14.12

3C/4C longwise set.

JIMMY'S FANCY S32 · 3/4L

Thompson (18C): RSCDS XIV 11 · Crib: E-cribs (gender-free) · Diagram: Keith Rose's Diagrams

- 1- 1c+2c RHA {3}, LHA back {3}, 1c cast off to 2pl while{2} 2c dance up to 1pl (2,1,3)
- 9- 1Rb+2c & 1Lk+3c circle3 and back, 1c finishing facing 1cnrs
- 17- 1c set to and turn corners
- 25- 1c lead down between 3c, cross to own sides and cast up round 3c, dance up between 2c and cast off (2,1,3)

JIMMY'S FAN	ICY		8x32 S
RA LA 1	2 1 1 3 3 3	S T _B	2 3

Thompson, 1755, RSCDS Book 14.11

3C/4C longwise set.

THE COLLEGE HORNPIPE R32 · 3/4L

William Boag (18C): RSCDS XX 12 · Crib: E-cribs (gender-free) · Diagram: Keith Rose's Diagrams

- 1- 1c+2c+3c circle6 and back, finishing in couples for
- 9- 1c+2c+3c Promenade
- 17- 1c cross RH, cast off one (3) cross LH, cast off one | lead up to face 1cnrs (2c up on [19-20]
- 25 1c SetH&G with clap on [31] and Petronella Turn to own sideline

THE CO	THE COLLEGE HORNPIPE		8x32 R
123	123	1	*
6	PROM	X _R T X _L T 1	SSST _{\Q}

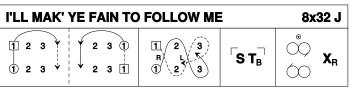
Boag, 1797, RSCDS Book 20.12

I'LL MAK' YE FAIN TO FOLLOW ME

J32 · 3/4L

William Boag (18C): RSCDS VI 10 · Crib: E-cribs (gender-free) · Diagram: Keith Rose's Diagrams

- 1Rb casts off 2, 1Lk following, to 3pl opposite sides (2c+3c up); 1Lk casts up 2, 1Rb following, to own places (2c+3c down)
- 9-1c cross RH, cast off one (2c up); cross LH, cast off one and lead up to 1cnrs
- 17-1c set to and turn corners
- 25-Reels3(6) on the sides | 1c cross (2,1,3).



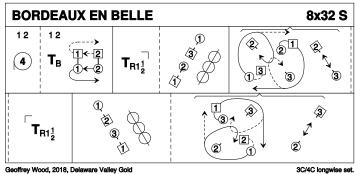
Boag, 1797, RSCDS Book 6.10

3C/4C longwise set.

BORDEAUX EN BELLE S32 · 3/4L

Geoffrey Wood: Delaware Valley Gold · Crib: E-cribs (gender-free) · Diagram: Keith Rose's Diagrams

- 1c+2c Circle4 to L; turn P BH & face up | 1c cast off to face 1cnrs as 2c dance up (2,1,3)
- 9-20 1c turn 1cnrs 1½ RH: 1c+1cnrs ½ diagonal RSh Reel4 ;; 1c followed by 1cnrs chase 1/2 way clw, 1cnrs end back in place as 1c pass RSh to face 2cnrs while{4} 2cnrs adv & ret
- 21-32 Repeat [9-20] with 2cnrs, 1cnrs adv & ret on [29-32], 1c end passing RSh to (2,1,3)

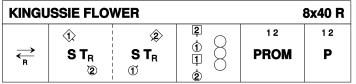


3C/4C longwise set.

KINGUSSIE FLOWER R40 · 2/4L

RSCDS XXI 6 · Crib: E-cribs (gender-free) · Diagram: Keith Rose's Diagrams

- 1c lead down the middle and up
- 1Rb+2Lk set adv. | turn RH to places (1,2); 1Lk+2Rb 9set adv. | turn RH to Rb side as 1Rb crosses on [16] to face 2Lk (all 2pos, 1c BtoB between 2c)
- 17-Reel4 across, at end 1c meet as 2c curves down into
- 1c+2c Promenade 25-
- 1c+2c Poussette 33-



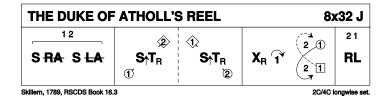
D Anderson, 1886, RSCDS Book 21.6

2C/4C longwise set.

THE DUKE OF ATHOLL'S REEL J32 · 2/4L

Thomas Skillern: RSCDS XVI 3 · Crib: E-cribs (gender-free) · Diagram: Keith Rose's Diagrams

- 1c+2c set, ½ RHA; set, ½ LHA
- 9-1Lk+2Rb set advancing, turn RH; 1Rb+2Lk repeat
- 17-1c cross RH, cast off (2c up); 1/2 Fig8 up round 2c
- 2c+1c R&L. 25-

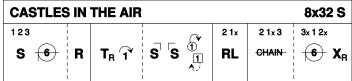


CASTLES IN THE AIR S32 · 3/4L

Hugh Foss: Dances To Song Tunes · Crib: E-cribs (gender-free) · Diagram: Keith Rose's Diagrams

- All set | 1/2 Circle6 L; set | 1/2 Circle6 L (1,2,3)
- 1c turn RH | cast to face 1cnr (2c up); set to 1cnr | set 9to 2cnr, swiveling R to between cnrs (2,1x,3)
- 17-2c+1c R&L and continue into
- 2c+1c+3c Half G-Chain, 2c cross to start; ½ Circle6 L 25-| 1c cross RH (2,1,3)

on 2nd time through 1c cross to 4pl, 4c step up



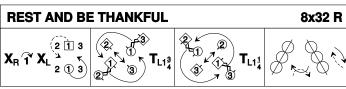
Hugh Foss, Dances to Song Tunes

REST AND BE THANKFUL

R32 · 3/4L

Jack McConachie: Grampian Collection of Scottish Country Dances · Crib: E-cribs (gender-free) · Diagram: Keith Rose's Diagrams

- 1- 1c cross RH | cast off (2c up); cross LH and cast L round 4cnr to take 1cnr on R in promhold
- 9- Promenade ½ round cclw and drop 1cnr at opposite corner while{4} 2cnrs A&R diagonally; 1c turn 1¾ LH to 2cnrs
- 17- Repeat with 2cnrs while{4} 1cnrs A&R; 1c turn 1¼ LH to face 1cnr pos
- 25- %Reel4 with 1cnrs, pass Rsh; %Reel4 with 2cnrs, crossing Rsh to 2pl



Jack McConachie, Grampian Collection

3C/4C longwise set.

This follows the original instructions. Those who find the time short for crossing on [31–32] can try an easier choreography, also flowing better into 2nd turn, as follows:

- 17- Repeat with 2cnrs while{4} 1cnrs A&R; 1c turn 1¾ LH to face 3cnr (= 1cnr person)
- 25- ½Reel4 with 1cnrs, pass Rsh and face 4cnr; ½Reel4 with 2cnrs, finish in 2pl

LIGHT AND AIRY J32 · 3/4L

William (18C) Campbell: RSCDS IV 5 · Crib: E-cribs (gender-free) · Diagram: Keith Rose's Diagrams

- 1- 1c set | cast off two (2c+3c up) ; 1c set | cast up two (2c+3c down)
- **9–** 1c lead down the middle and up (1,2,3)
- 17- 1c+2c Allemande, to finish 1c facing 1cnrs
- **25-** Turn CPCP to (2,1,3)

8x32 J
L ⁺ 7

Campbell, 1798, RSCDS Book 4.5

3C/4C longwise set.

2C/4C longwise set.

THE SAUCHIE HAUGH S32 · 2/4L

 $George\ S\ Emmerson:\ The\ Leaflet\ Dances\ with\ Music\cdot Crib:\ E-cribs\ (gender-free)\cdot Diagram:\ Keith\ Rose's\ Diagrams$

- 1- 1c lead down the middle and up (2c step in)
- **9** 1c+2c Rondel (2,1)
- 17- 2c+1c NHJ A{1}&R{1} | turn BH ; open into circle4 L (to 2,1)
- 25- 2c+1c Poussette

THE SAUC	HIE HAUGH		8x32 S
\rightarrow	12	21	21
—	RONDEL	↑ T _B 4	P

THE REEL OF THE 51ST DIVISION R32 · 3/4L

James Edward McCartney Atkinson: RSCDS XIII 10 · Crib: E-cribs (gender-free) · Diagram: Keith Rose's Diagrams

- 1- 1c set | cast off two places (2c up) and lead up to 1cnrs
- 9- 1c set to 1cnr | turn 1cnr RH and join LH in the middle ; BiL | turn 1¼ LH to 2cnrs
- 17- Repeat with 2cnrs | cross to (2,1,3)
- 25- 2c+1c+3c circle6 and back.

THE REEL OF THE 51st DIVISION		8x32 R	
S 2 1	S TR B TL11	S T _R B T _{L¹₂}	213

Jimmy Atkinson & Peter Oliver, 1940, RSCDS Book 13.10

George S Emmerson, 1967, RSCDS Leaflet 12

3C/4C longwise set.

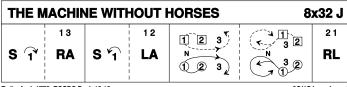
Thursday (MC Lizzie Wratten)

THE MACHINE WITHOUT HORSES

J32 · 3/4L

David Rutherford: RSCDS XII 12 · Crib: E-cribs (gender-free) · Diagram: Keith Rose's Diagrams

- 1- 1c set | cast off (2c up) ; 1c+3c RHA
- 9- 1c set | cast up (2c down); 1c+2c LHA
- 17- 1c followed by 2c dance between 3c, cast up round them, dance up, 1c cast off to 2pl, **while** 2c dance into 1pl (no loops)
- 25- 2c+1c R&L

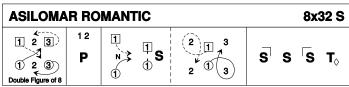


Rutherford, 1772, RSCDS Book 12.12

ASILOMAR ROMANTIC \$32 · 3/4L

Tom Cuthbertson: Thirty Popular Dances, Volume Two · Crib: E-cribs (gender-free) · Diagram: Keith Rose's Diagrams

- 1- 1c+3c DblFig8 round 2c, to begin 1c crosses down, 3c
- 9- 1c+2c Poussette
- 17- 1c dance in and down one and face P (2c up) | set; dance Rsh round 4cnr to face 1cnr
- **25-** SetH&G (to 2,1,3)



Tom Cuthbertson, 1985, San Francisco Collection 2, RSCDS Thirty Popular Dances Vol 2

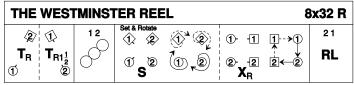
3C/4C longwise set.

THE WESTMINSTER REEL R32 · 2/4L

Jeremy Hill: RSCDS XLV 1 · Crib: E-cribs (gender-free) · Diagram: Keith Rose's Diagrams

- 1- 1Lk+2Rb turn RH to places; 1Rb+2Lk turn RH 1½ to face P for
- 9- 1c+2c Rsh diagonal Reel4, all ending in own places
- 17- 1c+2c Set&Rotate (set diagonally | cast 1 place clw; change RH with P | chase 1 place clw)
- 25- 2c+1c R&L

note the difference: the standard Set&Rotate starts with set to P



Jeremy Hill, London Jubilee Book, RSCDS Book 45.1

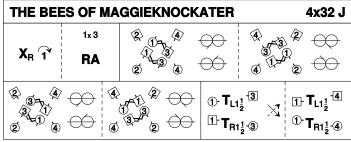
2C/4C longwise set.

THE BEES OF MAGGIEKNOCKATER

John Drewry: Thirty Popular Dances, Volume Two · Crib: E-cribs (gender-free) · Diagram: Keith Rose's Diagrams

J32 · 4/4L

- 1- 1c cross RH | cast off (2c up); 1c+3c RHA, finish as pairs 1Lk+3Rb & 3Lk+1Rb facing out on Rb/Lk side in promhold
- 9- Pairs+ 2c+4c Rsh ½Reels3 on sides; pairs meet & take P in promhold for Lsh ½Reels3 on sides
- 17- Meet and repeat (as pairs Rsh ½Reels3; with P Lsh ½Reels3)
- 25- 1c (passing inside) turn 3c 1½ Easy Hand; 1c cross and passing inside turn 4c EH 1½ (to 2,3,4,1)



John Drewry, 1975, Canadian Book, RSCDS Thirty Popular Dances Vol 2

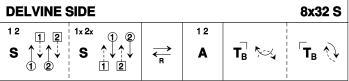
4C/4C longwise set.

DELVINE SIDE S32 · 3/4L

William (18C) Campbell: RSCDS II 9 · Crib: E-cribs (gender-free) · Diagram: Keith Rose's Diagrams

- 1- 1c+2c set | cross Rsh (no hands); repeat
- 9- 1c down the middle and up, 2c step in
- 17- 1c+2c Allemande, finish facing 1cnr
- 25- 1c turn 1cnr BH, pass Rsh, turn 2cnr BH, cross Rsh to (2,1,3)

Note: older instructions tell 1c to turn once LH on 23-24; the current (revised) instructions leave that unspecified.



Campbell, 1794, RSCDS Book 2.9, RSCDS Thirty Popular Dances Vol 2

3C/4C longwise set.

THE ENGINE ROOM R32 · 3/4L

Thomas, Gary & Wallace, Ron: The San Andreas Collection · Crib: E-cribs (gender-free) · Diagram: Keith Rose's Diagrams

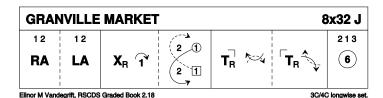
- 1- 1c+2c+3c set | Mirror Reels3(6) on own side, 2c start out and up
- 9- 1c dance BtoB; cast off (2c up) | cross RH and face out (2,1x,3)
- 17- 1cnrs dance BtoB diagonally while{4} 1c cast R to meet in centre and stand BtoB, Lk facing down, Rb up; All dance 4 bars of DTr, finish 1Lk facing up, 1Rb down

25- 2cnrs dance BtoB diagonally **while**{4} 1c cast R to meet in centre and stand BtoB, facing opposite side; All dance 4 bars of DTr, finish (2,1,3)

GRANVILLE MARKET J32 · 3/4L

Elinor M Vandegrift: A Second Book of Graded Scottish Country Dances · Crib: E-cribs (gender-free) · Diagram: Keith Rose's Diagrams

- 1- 1c+2c RHA, LHA
- 9- 1c cross RH | cast (2c up); ½ Fig8 up to face 1cnr
- 17- 1c turn 1cnr RH | pass Rsh; turn 2cnr RH | pass Rsh to (2,1,3)
- 25- Circle6 and back



1314 (THIRTEEN-FOURTEEN) M128 · 4S

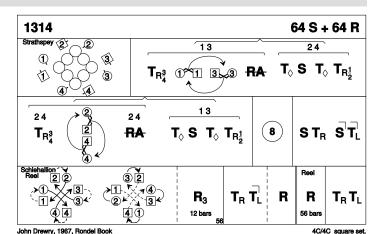
John Drewry: Rondel Book of SCD · Crib: E-cribs (gender-free) · Diagram: Keith Rose's Diagrams

- 1- All dance interlocking RSh Reels4
- 9- 1c+3c turn P ¾ RH | Promenade clw ½ round set | ½ RHA to places while{8} 2c+4c (face P) Petronella Turn | set (others pass between); Petronella Turn | turn RH ½ to places
- 17- Repeat with exchanged figures (1c+3c Petronella Turn etc; 2c+4c turn ¾ RH, etc)
- 25- Circle8 and back
- All C set to and turn P RH; set to and turn cnr LH (and Rb face out)
- 41-56 Schiehallion reel
 - 57- All C turn P RH | turn cnr LH; repeat

Reel

65–120 Repeat [1–56] in reel

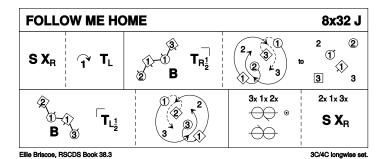
121–128 All C turn R elbow grip ; turn L elbow grip (or 8 bars R elbow grip)



FOLLOW ME HOME J32 · 3/4L

Ellie Briscoe: RSCDS XXXVIII 3 · Crib: E-cribs (gender-free) · Diagram: Keith Rose's Diagrams

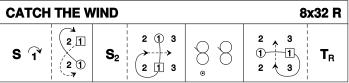
- 1- 1c set | cross RH; cast off (2c up) | turn 3/4 LH
- 9- BiL with 1cnrs | ½ turn 1cnrs RH; 1c followed by 1cnrs chase clw round 4cnrs to leave 1cnrs in exchanged places, and join LH to 2cnr, RH to P
- 17- BiL with 2cnrs | ½ turn 2cnrs LH; 1c followed by 2cnrs chase cclw, 1c crossing Lsh to 2plx facing out (3x,1x, 2x)
- 25- ½ Lsh Reels3 on the sidelines; All set and cross (2,1,3)



CATCH THE WIND R32 · 3/4L

Romaine Butterfield: RSCDS XLV 5 \cdot Crib: E-cribs (gender-free) \cdot Diagram: Keith Rose's Diagrams

- 1- 1c set | cast off (2c up); 1/2 Fig8 up (2,1x,3)
- 9- 1c set twice, on [11-12] 1Rb swivels R to face out; 1Rb (1Lk following) casts R round 2Lk and down middle to finish 1Rb between 3c facing 3Lk, and 1Lk between 2c facing 2Lk.
- 17- 1Lk+2c & 1Rb+3c Rsh reels3 across
- 25- 1Rb (1Lk following) casts R round 3Lk and cross to 2pl; 1c turn RH (2,1,3)

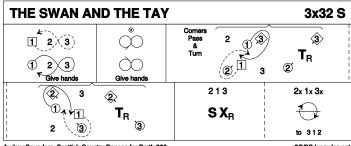


Romaine Butterfield, 1983, Island Bay Collection, RSCDS Book 45.5

THE SWAN AND THE TAY S32 · 3/3L

Audrey Saunders: Scottish Country Dances for Perth 800 · Crib: E-cribs (gender-free) · Diagram: Keith Rose's Diagrams

- 1- 1c (in and down) Fig8 on own sides (give hands) (1.2.3)
- 9- 1c cross into Reels3{6} on opp. sides | 2c dance up as 1c face 1cnr
- 17- 1c+cnrs Pass&Turn, pass Rsh; repeat with 2cnr, finish (2,1,3)
- 25- All set | cross RH; chase ½ clw to (3,1,2)



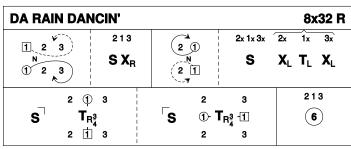
Audrey Saunders, Scottish Country Dances for Perth 800

3C/3C longwise set.

DA RAIN DANCIN' R32 · 3/4L

Ron Wallace: Thirty Popular Dances, Volume Two · Crib: E-cribs (gender-free) · Diagram: Keith Rose's Diagrams

- 1- 1c dance down 2 places and cast up to 2pl (2c up); 2c+1c+3c set and cross RH (2x,1x,3x)
- 9- 1c dance up and cast off one; 2c+1c+3c set | 2c+3c cross LH while(2) 1c turn LH to face 1cnr:
- 17- 1c set R to 1cnr {1} and L to P {1} | turn ¾ RH; set R to 2cnr and L up/down to P | turn ¾ RH to 2pl
- **25** 2c+1c+3c circle6 and back. (2,1,3)



Ron Wallace, 1991, Whiteadder Collection, RSCDS Thirty Popular Dances Vol 2

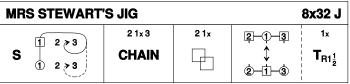
3C/4C longwise set.

Friday (MC Geoffrey Wood)

MRS STEWART'S JIG J32 · 3/4L

Frans Ligtmans: RSCDS XXXV 1 \cdot Crib: E-cribs (gender-free) \cdot Diagram: Keith Rose's Diagrams

- 1- 1c set | 1Rb casts, 1Lk following, round 3Rb, 1Rb dances up round 3Lk and 1Lk dances up the middle, 1c face 3c (2c up on 7-8) (2,1x,3)
- 9- 2c+1c+3c G-Chain (2c cross), 2Lk+1Lk finish facing out
- 17- 2c+1c L-Chain
- 25- 2c+1c+3c A&R; 1c turn RH 1½ to (2,1,3)



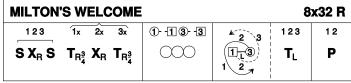
Frans Ligtmans, 1986, RSCDS Book 35.1

3C/4C longwise set.

MILTON'S WELCOME R32 · 3/4L

John Bayly: RSCDS XXXIII 8 · Crib: E-cribs (gender-free) · Diagram: Keith Rose's Diagrams

- 1- 1c+2c+3c set | cross RH; Set | 1c+3c turn P RH ¾ while{2} 2c cross RH to 2pl
- 9- 1c+3c Reel4 on the midline, at the end 1Rb+3Lk take LH in passing and begin to turn **while** 1Lk+3Rb return to places
- 17- 1Rb+3Lk turn to face own sides | both cast L (1Rb round 2Rb and 3Lk round 2Lk) to own places;
 1c+2c+3c turn LH into:
- **25-** 1c+2c Poussette. (2,1,3)



John Bayly, 1974, RSCDS Book 33.8

3C/4C longwise set.

INVERCAULD'S REEL S32 · 3/4L

Alexander Bowman: RSCDS XI 10 · Crib: E-cribs (gender-free) · Diagram: Keith Rose's Diagrams

- 1- 1c set | cast off (2c up); cross down between 3c and cast up to 2plx
- 9- 2c+1c R&L, 1c finish facing 1cnr
- 17- 1c set to and turn corners, finish between cnrs
- **25-** Reels3(6) on the sides (Lsh to 1cnrs) | 1c cross (to 2,1,3)

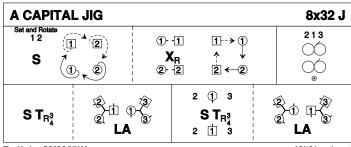


Alexander Bowman, 1758, RSCDS Book 11.10

A CAPITAL JIG J32 · 3/4L

Tine E MacKay: Magazine Dances 2005-2009 · Crib: E-cribs (gender-free) · Diagram: Keith Rose's Diagrams

- 1- 1c+2c Set&Rotate, finish 1c facing 2c (2,1,3)
- 9- Rsh Reels3 on the sides
- 17- 1c set | turn 3/4 RH; 2c+1Rb & 1Lk+3c LHA (to 2,1x,3)
- 25- 1c set | turn 3/4 RH; 2c+1Lk & 1Rb+3c LHA (2,1,3)



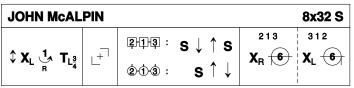
Tine Mackay, RSCDS 5/2009

3C/4C longwise set.

JOHN MCALPIN S32 · 3/4L

 $\textit{Hugh Foss: Magazine Dances 2005-2009} \cdot \textit{Crib: E-cribs (gender-free)} \cdot \textit{Diagram: Keith Rose's Diagrams}$

- 1- 1c advance and touch RH {1}, retire {1} | cross LH; lead down RH (2c up) | turn LH to face 1cnrs
- **9–** Turn CPCP (to 2,1,3)
- 17- 2Rb+1Rb+3Rb set, advance; retire, and set, while{8} 2Lk+1Lk+3Lk stand | set; A&R
- 25- All cross RH | ½ circle6 L; All cross LH | ½ circle6 R (to 2,1,3)



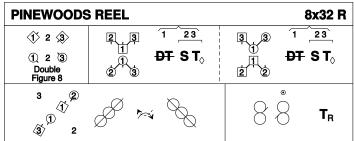
Hugh Foss, Galloway Album, RSCDS 3 Foss, Magazine 2005-2009

3C/4C longwise set.

PINEWOODS REEL R32 · 3/4L

 $\textit{John Bowie Dickson: RSCDS LIII 22} \cdot \textit{Crib: E-cribs (gender-free)} \cdot \textit{Diagram: Keith Rose's Diagrams}$

- 1- 1c+3c DblFig8 (1c cast to start) (1c finish in 2pl BtoB own side, 2c steps up)
- 9- "Petronella Triangles": 1c DTr {8} and finish facing 3cnr while{8} 2c+3c set | Petronella 1 place cclw; set | Petronella 1 place cclw (to diagonally exchanged places)
- 17- ½ diagonal Reel4 with 1cnrs, pass Rsh to face 4cnr positions; ½ diagonal Reel4 with 2cnrs, finish facing 1cnr for:
- 25- Reels3(6) across (Lsh to 1cnr), 1c turn RH (2,1,3) (but on 2nd time through 1c dance NHJ to 4pl as 4c continue the reel, casting into 3pl).



John Bowie Dickson, RSCDS Book 53, Yankee Sampler

3C/4C longwise set.

THE WILD GEESE J32 · 3/4L

RSCDS XXIV 3 \cdot Crib: E-cribs (gender-free) \cdot Diagram: Keith Rose's Diagrams

- 1- 1c+3c set advancing to midline with P on R | BiL; 1c turn ¾ RH and cast off to 3pl while{4} 3c turn ¾ RH and lead to 1pl (3,2,1)
- 9- Repeat [1–8] from new positions (1,2,3)
- 17- 1c lead down the middle (2c up on [19-20]); and up to (2,1,3)
- 25- 2c+1c R&L

THE \	WILD GEES	SE				8x32 J
13		13	1 2 3	3 1		21
S↑	் ^{†]} ்ர ³ S	T _{R³/₄}	1 2 3 1 2 3	R	R to 2nd place	RL
RSCDS Book	24.3				3	C/4C longwise set.

CAILIN RUA S32 · 2/4L

Katherine Giacoletti: Delaware Valley Gold · Crib: E-cribs (gender-free) · Diagram: Keith Rose's Diagrams

- 1- 1c ½ Fig8; spiral 1½ times RSh round P moving down 1pl (2c up on [7–8])
- 9- 2c+1c Slip Knot: 6 bars of 2C Knot | ½ LHA (2,1)
- 17- 2c+1c S&Link; RHA (1,2)
- **25** 1c+2c Allemande (2,1)

CAILÍN RUA (6 or 8)x32 S						3)x32 S
1 2	1 2	Slip Knot 2 1 KNOT 6 bars	1x 2x	2 1 S & LINK	12 RA	1 2 A

Katherine Giacoletti, 2002, Delaware Valley Gold

2C/(3C or 4C) longwise set.

THE SILVER SQUARE R32 · 5S

Terry Glasspool & Sue Hall: Dances from the Seven Year Itch · Crib: E-cribs (gender-free) · Diagram: Keith Rose's Diagrams

Square set, with 5c in the middle facing 1c

- 1- 1c+5c+3c Parallel Rsh Reels3
- 9- 2c+5c+4c Shadow Reel3 across, 4c starts down, giving Lsh to 5c (2Lk, 5Lk and 4Rb lead their P, acting as one dancer in the reel)
- 17- 1c+5c ½ R&L; Circle 4 L (1c now in middle)
- 25- Outside couples Circle8 L half round; set, swiveling R and chase 1 place clw while{8} 1c (kilt or elbow grip) turn R; turn L (to 2,3,4,5, with 1 in the middle)

THE SILVER SQUARE 5x32 R					
2 2 ① -5 -3 ① -5 -3 ② -5 -5 ② -5 ② -5 ② -5 ② -5 ② -5 ② -5 ② -5 ② -5 ② -5		15 RL	51	1 5234 T _R T _L 8 S ₀ 1	
4 4	4 }- 4 }-		i	to 2 3 4 5	

Terry Glasspool, Dances from the Seven Year Itch

5C/5C square set.

ROARING JELLY J32 · 3/4L

Hugh Foss: Scottish Dance Archives - The Donald Collection (Online List) · Crib: E-cribs (gender-free) · Diagram: Keith Rose's Diagrams

- 1- 1c cross RH | cast off (2c up); cross RH, 1c casts R round 3cnr to finish in line across between 2cnr and 3cnr
- 9- Circle6 and back
- 17- 1c change places up/dn RH | Fig8 round 4cnr and 1cnr, start Rsh), finish on sideline facing 2cnr
- 25- 1c Reels3{6} on opposite sides (Rsh to 2cnr) | cross RH

ROARING JELLY 8x32 J						
X _R 1	2 ① 3 > R 2 ① 3	6	(2) k 3 (1) R 1 (2) 7 3	X _R		

Hugh Foss, 1966, Glendarroch Sheet 6

3C/4C longwise set.

THE GENTLEMAN S32 · 3/4L

Roz Scott Huxley: RSCDS XXXV 5 · Crib: E-cribs (gender-free) · Diagram: Keith Rose's Diagrams

- 1- 2c step up as 1c turn BH to face P between 1c into line4 across | 1c+2c set, 1c advancing and passing on the second step; ½ Reel4, at end 1c turn P LH ½ to face down NHJ
- 9- 1c dance down to face P between 3c, repeat set and ½ Reel4 with 3c, finish between 3c on own side LHJ
- 17- 1c lead to top, cross and cast to 2plx; ½ Reels3 across, RSh to 4cnrs (Rb up, Lk down) (2,1,3)
- 25- 2c+1c Poussette.

THE GEN	ITLEMA	N			8x32 S
←2 T _B ←-2	1 1 3 2	\$ 2 3 5 5 5 5 5 5 5 5 5	1x T L ¹ / ₂	1 1 1 1 1 1 1 1 1 1	3 1 3 1 1 1 1 1 1 1 1 1 1 1 1 1 1 1 1 1
(1) (3)	1x T L ¹ / ₂	2 1	8	•	2 1 P

Roz Scott Huxley, 1986, RSCDS Book 35.5, RSCDS Thirty Popular Dances Vol 2

3C/4C longwise set.

THE DEIL AMANG THE TAILORS R32 · 3/4L

RSCDS XIV 7 · Crib: E-cribs (gender-free) · Diagram: Keith Rose's Diagrams

- 1- 1c+2c set, ½ RHA; set, ½ LHA
- 9- 1c lead down the middle and up, 2c step in for
- 17- 1c+2c Allemande
- 25- 2c+1c+3c circle6 and back.

THE DEIL AMANG THE TAILORS 8x32 R					
1 2	2x 1x		12	213	
S RA	S LA	\longrightarrow	A	6	

Dale's Collection, 1799, RSCDS Book 14.7